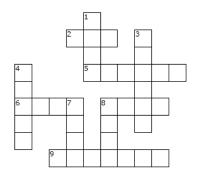
## Crossword Puzzle



### **ACROSS**

- 2. To put seeds in the ground so that plants will grow
- 5. Small, sharp, pointed growths on the stem of a plant
- Plants such as grain, vegetables, or fruit grown by farmers
- A small, usually hard part of a plant from which a new plant can grow
- 9. Not deep

#### DOWN

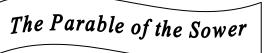
- 1. The part of a plant which grows down into the earth
- 3. A person who owns or takes care of a farm
- 4. Covered with stones
- 7. A way made by or for people walking on the ground
- The upper layer of earth that may be dug or plowed and in which plants grow

PATH	CROP	SOIL	THORNS	ROOT
SHALLOW	FARMER	SEED	SOW	ROCKY



Copyright © Sermons4Kids, Inc. May be reproduced for Ministry Use

### Children's Worship Bulletin




Matthew 13:1-9, 18-23

# Word Search Puzzle

Α	D	Ν	В	L	Ρ	W	W	С	F	V	В	В	Н	L
Ρ	L	Н	Μ	S	Е	Е	D	I	Н	Α	R	U	R	G
R	Q	D	G	R	Α	S	D	0	Т	0	R	Μ	V	G
0	W	Χ	G	Р	٧	С	Т	Χ	I	Н	Κ	Μ	L	Р
0	Ν	V	0	J	S	Α	Н	В	S	V	Е	Е	Е	В
Т	Е	R	Е	Т	D	Т	0	J	0	Χ	J	R	D	R
Ρ	С	G	Ν	W	S	Т	R	U	Ι	Χ	Υ	0	R	0
F	F	Α	0	Ι	Е	Е	Ν	V	L	Κ	0	F	Е	Μ
Ν	L	S	Ν	Ι	Z	R	S	W	С	G	Ι	Κ	Е	С
Ρ	Р	В	I	R	D	S	0	0	S	В	Q	L	Н	Q
Κ	0	W	В	Z	Р	L	R	S	С	Α	В	Χ	Т	S
Ρ	Р	J	S	D	L	Υ	Т	R	0	Α	Е	I	R	L
С	Α	R	U	Α	Ν	Α	L	Χ	R	F	G	J	L	Т
Z	Е	Т	Н	С	G	Т	L	Α	С	V	0	Е	L	Μ
Κ	Z	S	Н	W	J	R	Ρ	W	Н	Μ	F	Υ	Υ	Z

PLANTS	SCORCH	FARMER	THORNS	CROP	
WITHER	BIRDS	ROOT	CHOKE	SOIL	
FELL	PARABLE	SCATTER	SEED	GREW	
ROCKY	SHALLOW	GOOD	SOW	PATH	



## Coloring Page



The Parable of the Sower

Copyright © CalvaryCurriculum.com Used by Permission

# Mukiple Choice Quiz

Choose the word that best matches the definition.

1.	A person who owns or takes care of a farm
	A. baker B. farmer C. butcher D. teacher
2.	To put seeds in the ground so that plants will grow
	A. rocky B. farmer C. path D. sow
3.	A small, usually hard part of a plant from which a new plant can grow
	A. thorn B. seed C. soil D. root
4.	A way made by or for people walking on the ground
	A. path B. sow C. rocky D. soil
5.	Covered with stones
	A. seed B. rocky C. path D. thorns
6.	Small, sharp, pointed growths on the stem of a plant
	A. soil B. shallow C. thorns D. sow
7.	Not deep
	A. rocky B. shallow C. sow D. soil
8.	The part of a plant which grows down into the earth
	A. thorn B. rocky C. root D. leaf
9.	The upper layer of earth that may be dug or plowed and in which plants grow
	A. rocky B. soil C. farmer D. path
10.	Plants such as grain, vegetables, or fruit grown by farmers
	A crop B shallow C sow D soil

